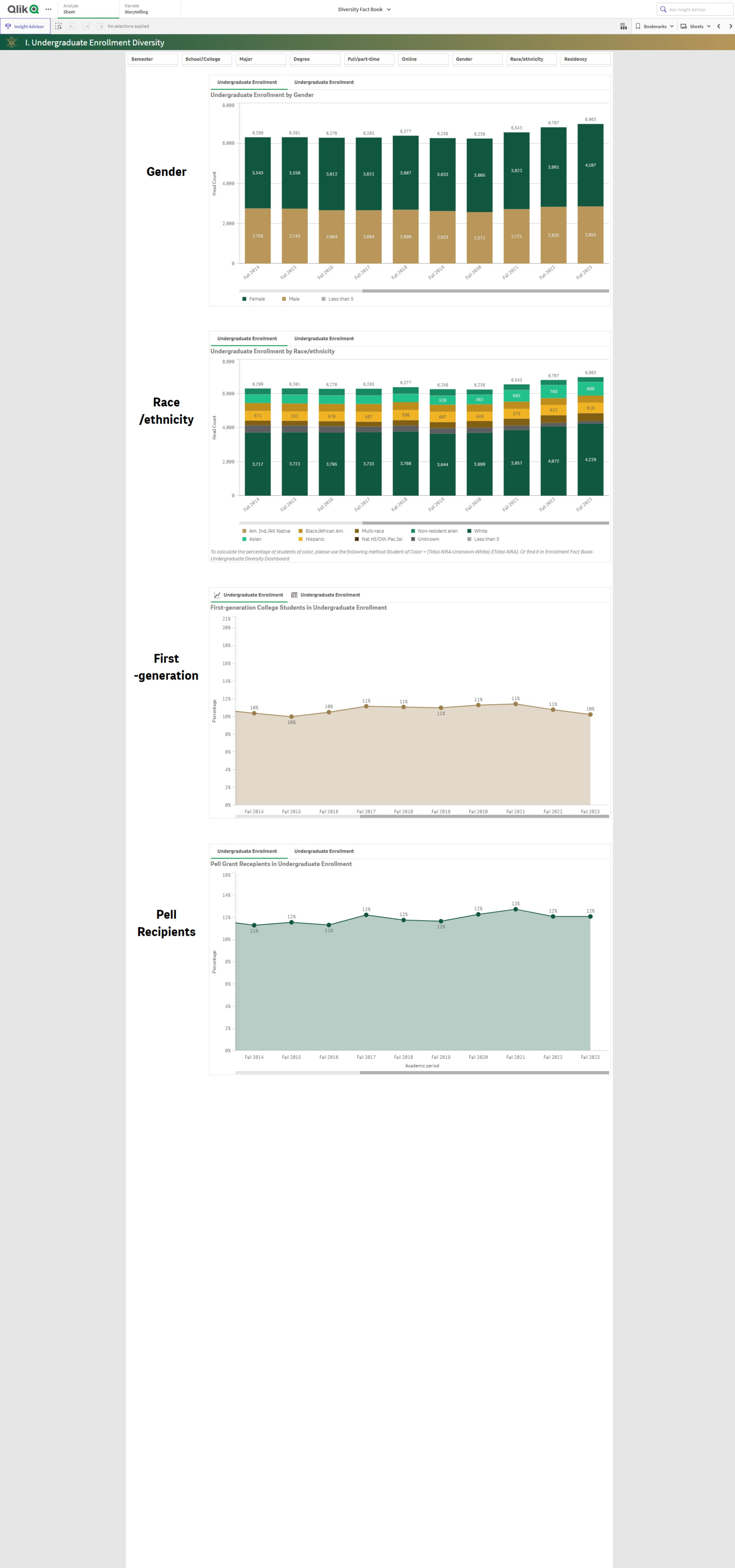
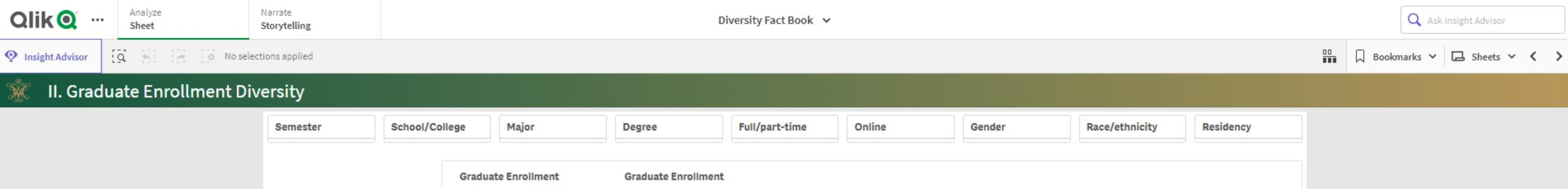
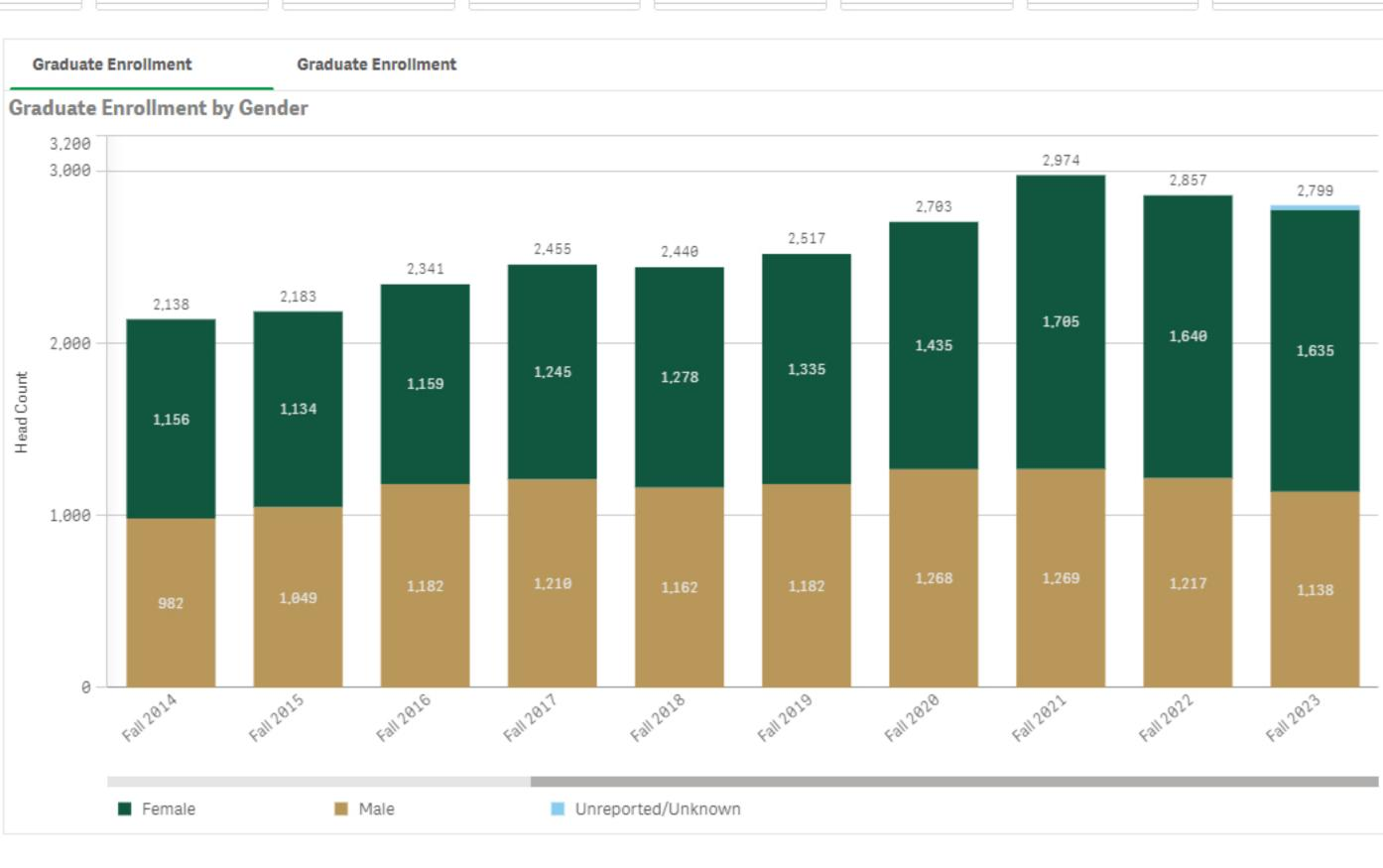
## William & Mary Fact Book

## Diversity Updated Nov., 2023

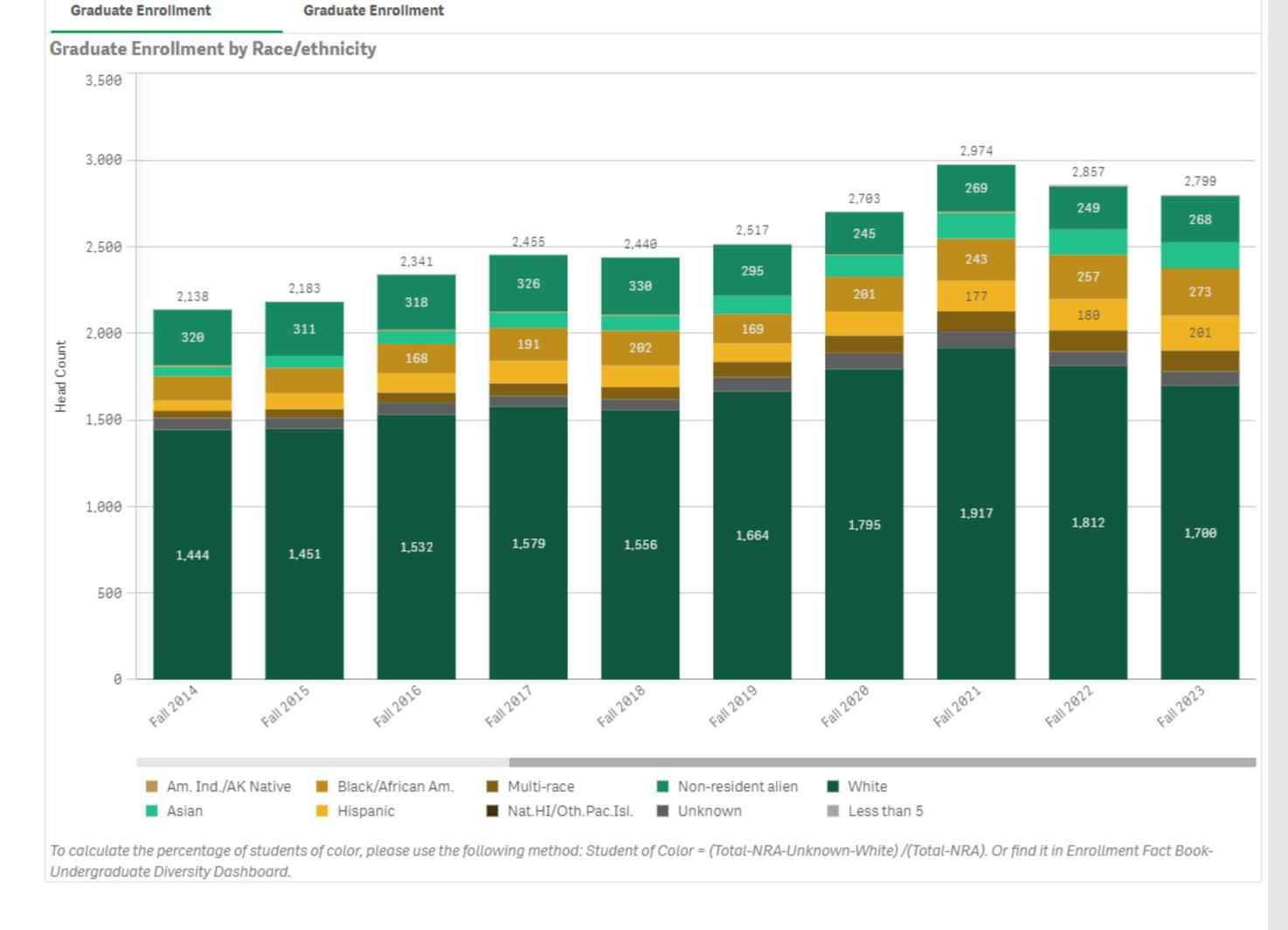
- I. Undergraduate Enrollment
- II. Graduate Enrollment
- III. Baccalaureate Degree Diversity
- IV. Undergraduate Graduation Rates by Gender and Race/ethnicity
- V. Graduate Degree Diversity
- VI. Faculty & Staff



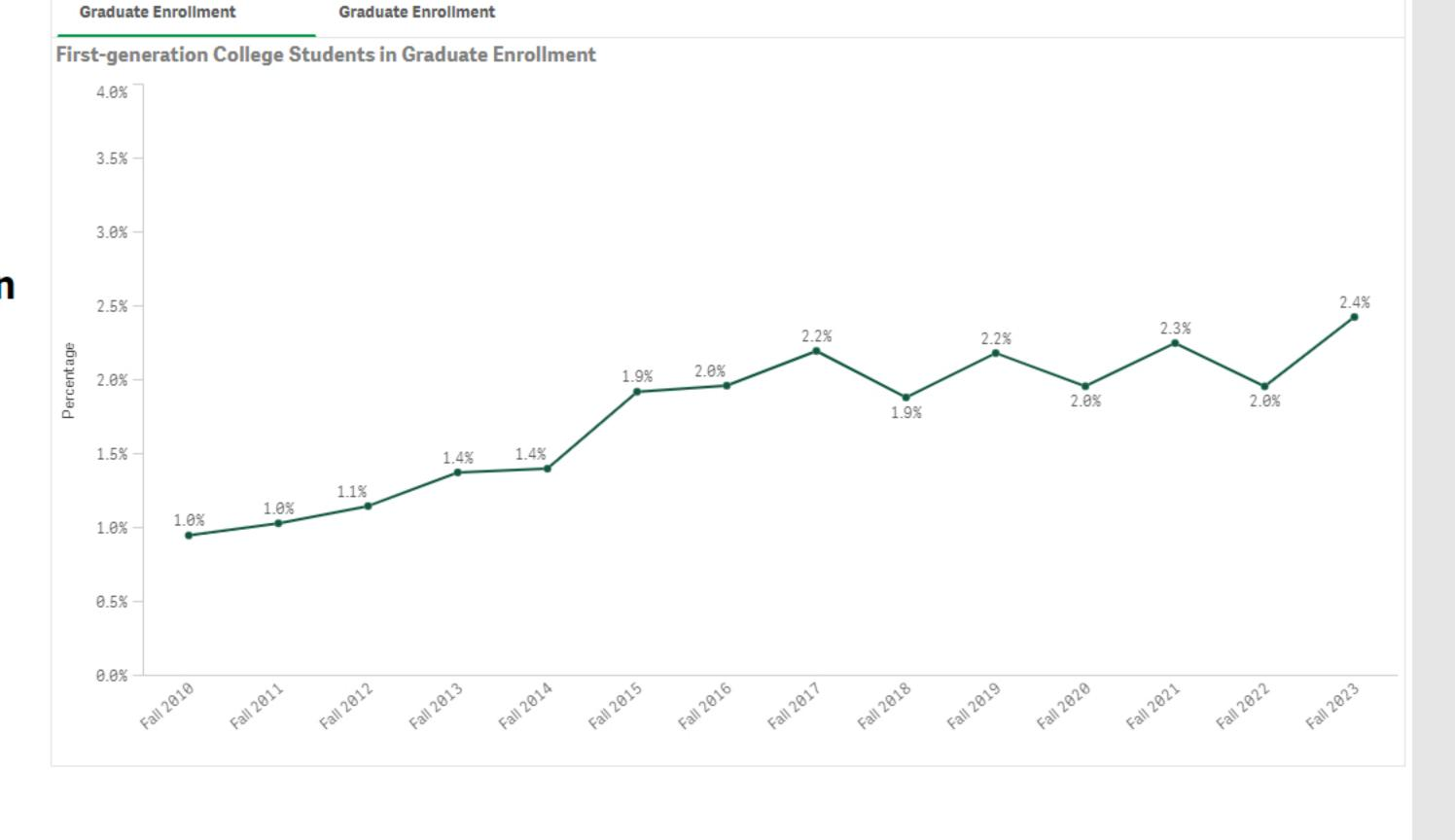


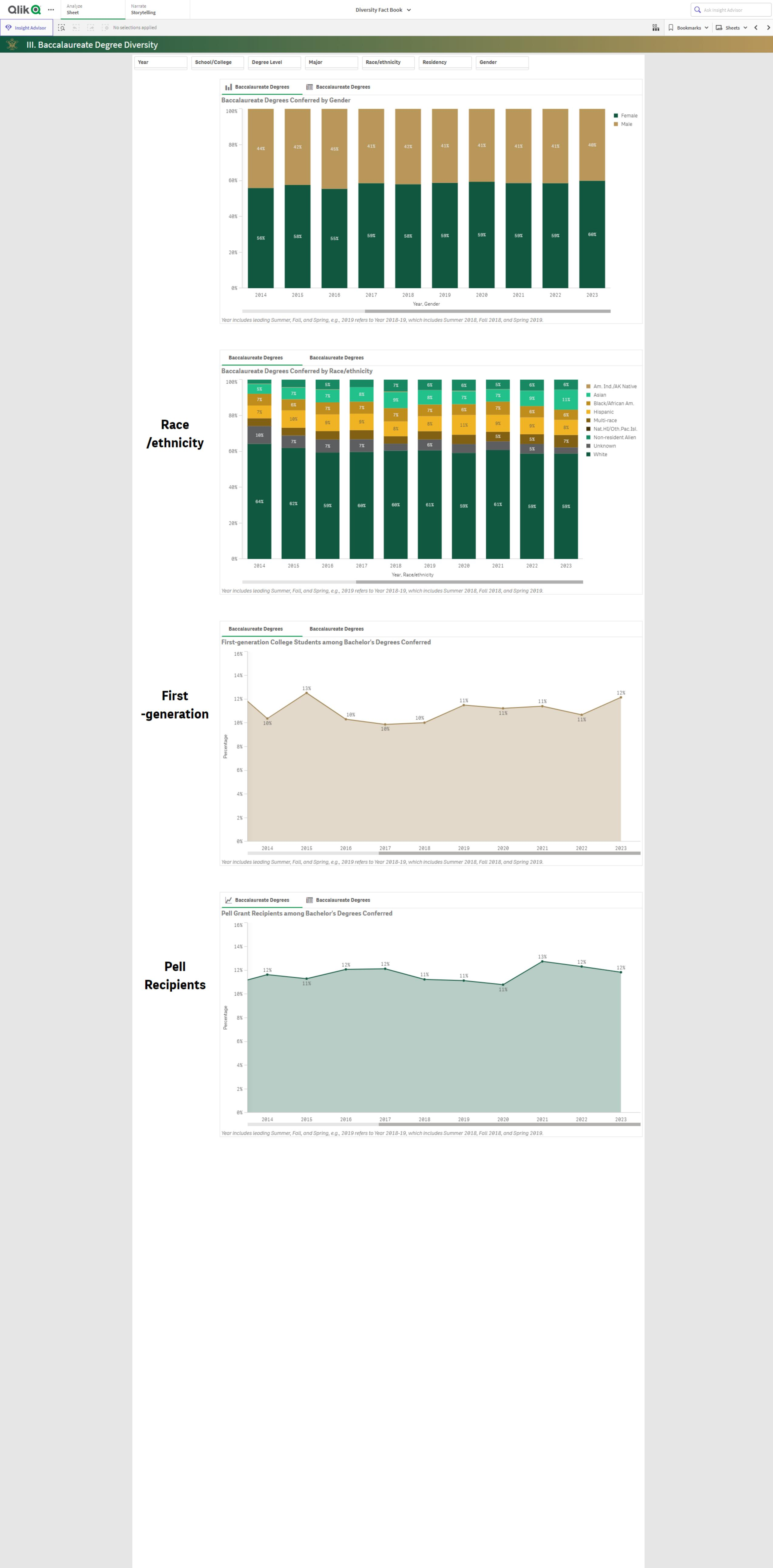






## First -generation





39

379

Ask Insight Advisor







92%

91%

92%

90%







## IV. Undergraduate Graduation Rates by Gender and Race/ethnicity

Unknown

White

| Cohort                                 | Pell Recipients 5      | Recipients Stafford Loan Recipients* |                    |                        |                        |                        |          |          |          |
|--|------------------------|--------------------------------------|--------------------|------------------------|------------------------|------------------------|----------|----------|----------|
| *Stafford loans recip                  | pients are students wh | o received a Subsid                  | lized Stafford Loa | n but did not rece     | ive a Pell Grant       |                        |          |          |          |
| Graduation Rates  <br>Fall 2016 Cohort | by Gender and Race/e   | thnicity                             |                    |                        |                        |                        |          |          |          |
| Gender Q  Race/ethnicity Q             | Values                 |                                      |                    |                        |                        |                        |          |          |          |
|  | Intial Cohort          | Excluded                             | Adjusted Cohort    | Completion within 4Yrs | Completion within 5Yrs | Completion within 6Yrs | 4-yr GRS | 5-yr GRS | 6-yr GRS |
| Totals                                 | 1,5                    | 94 1                                 | 1,503              | 1,290                  | 1,352                  | Θ                      | 86%      | 90%      | 91%      |
| Female                                 | 8                      | 74 0                                 | 874                | 777                    | 799                    | 9                      | 89%      | 91%      | 92%      |
| Am. Ind./AK Native                     |                        | 3 0                                  | 3                  | 3                      | 3                      | 0                      | 100%     | 100%     | 100%     |
| Asian                                  |                        | 55 0                                 | 55                 | 50                     | 52                     | 0                      | 91%      | 95%      | 95%      |
| Black/African Am.                      |                        | 62 0                                 | 62                 | 50                     | 53                     | 0                      | 81%      | 85%      | 85%      |
| Hispanic                               |                        | 99 0                                 | 99                 | 91                     | 91                     | 0                      | 92%      | 92%      | 93%      |
| Multi-race                             |                        | 55 0                                 | 55                 | 50                     | 51                     | 0                      | 91%      | 93%      | 93%      |
| Non-resident alien                     |                        | 57 0                                 | 57                 | 45                     | 47                     | 0                      | 79%      | 82%      | 82%      |
| Unknown                                |                        | 46 0                                 | 46                 | 43                     | 44                     | 0                      | 93%      | 96%      | 98%      |
| White                                  | 4                      | 97 0                                 | 497                | 445                    | 458                    | 0                      | 90%      | 92%      | 93%      |
| Male                                   | 6                      | 30 1                                 | 629                | 513                    | 553                    | Θ                      | 82%      | 88%      | 90%      |
| Am. Ind./AK Native                     |                        | 1 0                                  | 1                  | 1                      | 1                      | 0                      | 100%     | 100%     | 100%     |
| Asian                                  |                        | 43 0                                 | 43                 | 35                     | 37                     | 0                      | 81%      | 86%      | 88%      |
| Black/African Am.                      |                        | 36 0                                 | 36                 | 27                     | 29                     | 0                      | 75%      | 81%      | 83%      |
| Hispanic                               |                        | 61 0                                 | 61                 | 50                     | 54                     | 0                      | 82%      | 89%      | 89%      |
| Multi-race                             |                        | 30 0                                 | 30                 | 24                     | 27                     | 0                      | 80%      | 90%      | 90%      |
| Non-resident alien                     |                        | 41 1                                 | 40                 | 22                     | 29                     | 0                      | 55%      | 73%      | 80%      |
|  |                        |                                      |                    |                        |                        |                        |          |          |          |

31

323

36

340

0

0

79%

85%

39

379

