# Next Destination

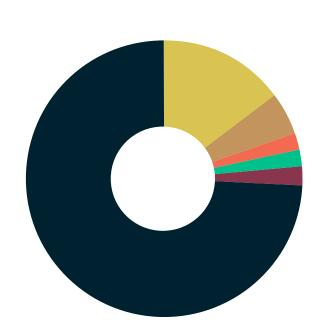
# **CLASS OF 2018 UNDERGRADUATES**

# **NEXT DESTINATION REPORT**

# Hire The

## **CLASS OF 2018 NEXT DESTINATION REPORT**

Within 6 months of graduation, 89% of the Class of 2018 undergraduate survey respondents reported that they are employed full time or attending graduate school. Of those working, 91% reported their work aligned with their career interests.



N=1,558 (SURVEYED AND KNOWLEDGE RATE OF 72%, NATIONAL AVERAGE OF 65%)

74%

**EMPLOYED FULL-TIME** 

15%

ATTENDING GRAD SCHOOL

**JOB SEEKING** 

**WORKING PART-TIME** 

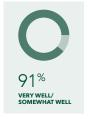
**PURSUING GRAD SCHOOL** 

2%

**OTHER** 

Neither job searching, going to Grad school, nor working

# CAREER INTEREST ALIGNMENT









SOMEWHAT WELL



5



# **GRADUATE SCHOOL ENROLLMENT**

24 WILLIAM & MARY





**OLD DOMINION** 











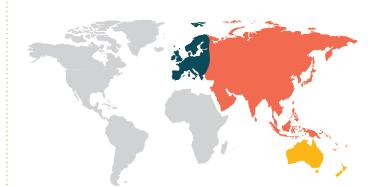
## **NEXT DESTINATION GEOGRAPHIC DISTRIBUTION**

### **UNITED STATES**

MIDWEST

38 south

## **INTERNATIONAL**



WESTERN **EUROPE** 

EASTERN EUROPE

AUSTRALASIA

# **TOP INDUSTRIES**

**Accounting** 



**Banking** 

**Biomedical** 

**Education** 



Communications

**Financial Services** 

**High Tech/Information** 

\$58,01

**Technology** 

AVERAGE INCOME

**Non-Profit** 



\$65,914

\$47,344

AVERAGE INCOME

Consulting

Government/Public





**Military & Defense** 

\$41,638



\$31,858









# **GRADUATE DEGREE REPRESENTATION**





















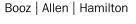


PhD **RANKINGS** 

> **BEST CAREER** SERVICES

by Princeton Review

accenture







**TOP EMPLOYERS** 

Employers who hired 4 or more 2018 undergraduates





**Deloitte.** 



**BEST SCHOOLS** FOR INTERNSHIPS by Princeton Review

















